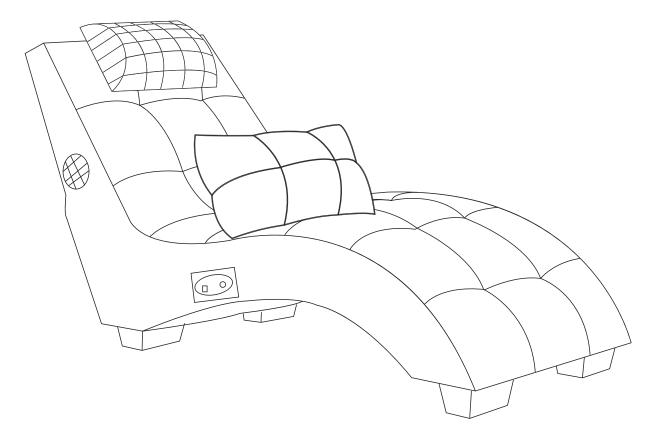
ASSEMBLY INSTRUCTIONS COASTER FINE FURNITURE



Fine Furniture for every stage of life

CH*AISE*

PAGE 1 OF 3

ITEM: 550018

ASSEMBLY INSTRUCTION

ASSEMBLY TIPS:

- Remove hardware from box and sort by size.
 Please check to see that all hardware and parts are p
- 3. Please follow attached instructions in the same seque

WARNING!

1. Don't attempt to repair or modify parts that are broken or defective. Please contact the store immediately.

2. This product is for home use only and not intended for commercial establishments.



ASSEMBLY TIME

15 MINUTES

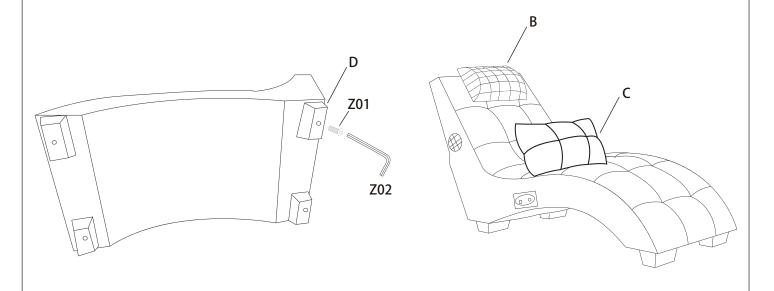
PARTS IDENTIFICATION

CHAISE 1 PC **PILLOW** 1 PC

HEADREST 1 PC LEG 4 PCS

HARDWARE IDENTIFICATION

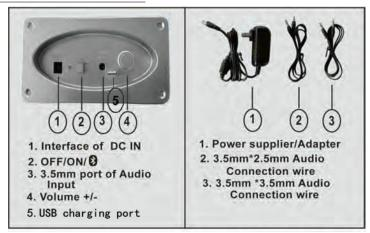
Z02 ALLEN WRENCH *Z*01 **BOLT** 4 PCS 1 PC (5/16x3") (M5)



ITEM: 550018

Bluetooth Speaker Instruction

CONTROL PANEL MENU:



- 1 Connect the DC-IN power adapter to wall socket
- 2 Turn the switch from Off to Bluetooth
- 3 Enable the Bluetooth function in your digital device
- 4 Search for "GS06" in the list of Bluetooth devices
- 5 Pair up with "GS06"
- 6 Start playing your audio

To use the Auxiliary function, switch from Off to On, and then connect the

Auxiliary Audio wire to the furniture and digital device, and start playing.

INTRODUCTION:

- © Playing Audio Via Bluetooth: High quality wireless sound for your iPad, iPhone, iPod, computer, PDA or other Bluetooth audio device.
- Playing Audio via Aux: High quality sound for your Smartphone, PC notebook, iPad, CD player or other 3.5mm or 2.5mm audio plug device.

SPECIFICATIONS:

Power Input: 100-240V 50/60Hz 0.12A

Power output: +12V 1A Rated(MAX.) Input: 7W

Bluetooth Specifications: Version 2.1

USB port : 5W

WARNING:

- O Please use the transformer which attached with the product. The different voltage of transformer may damage the device.
- O DO NOT open the device. It may cause the short circuit and damage.
- O AVOID direct exposure to sunlight or store in places with high temperature or in a wet environment.
- O Do NOT use any organic solvent for cleaning.
- Objects do not fall and liquids are not spilled into any openings or vents located on the device.
- O Unplug the device from the wall socket and disconnect the cable system when it is unused for long periods of time.
- In the event of a malfunction such as burning smell, immediately stop operation of the device, and disconnect the power plug.